

## RESEARCH ARTICLE

# The impact of different nutritional treatments on maize hybrids morphological traits based on stability statistical methods

Seyed Mohammad Nasir Mousavi\*, Árpád Illés, Csaba Bojtor, Janos Nagy

*The University of Debrecen Centre for Agricultural Sciences, Faculty of Agricultural Sciences, Department of Land Use and Rural Development, Debrecen, Hungary*

## ABSTRACT

This study investigates the sustainability of agriculture in the context of the various debates that have occurred about agriculture, its elements, and functions. One of the main breeding programs aims to achieve stable and high yield varieties in different conditions by studying the effect of genotypes on traits year on year. The study investigates the effect of genotypes on grain yield traits in two hybrids (FAO340 and FAO410) planted in a completely randomized block design with four replications for two years in the Debrecen region of Hungary. It includes a combined variance analysis significant on different fertilizer treatments with traits on FAO410 and FAO340 hybrids. The AMMI analysis and biplot showed that one thousand grain weight and leaf number were the maximum effects on the yield in the FAO340 hybrid. Also, plant fresh weight and plant height were the maximum effects on the yield in the FAO410 hybrid. The fourth fertilizer treatment had the highest yield, with desirable stability on FAO340 and FAO410. There were desirable stability, maximum effect on yield by plant fresh weight, seeds per column amount, and stem diameter effects for the FAO340 hybrid, and seeds per ear weight, number of seeds per column, ear weight, and number of nodes effects in the FAO410 hybrid by GGE biplot analysis. The results confirmed that both the FAO340 hybrid and the FAO410 hybrid had desirable stability in Hungary.

**Key words:** Grain yield; Fertilizer; GGE analysis; Maize

## INTRODUCTION

Hungary occupies the 13th position amongst maize growing countries concerning the main yield, and the 8th position in terms of the increment of yields. After the USA, France, (and perhaps Italy), Hungary is in third or fourth position among countries growing more than one million hectares of maize (Nagy, 2006). No plants can grow and survive without important nutrients, including Potassium, Nitrogen, and Phosphorus. (Barau et al. 2019).

Usually, chemical fertilizers are used as mineral elements and often an addition to the soil to provide one or more components needed for plant growth and fertility. N and P are found in limited concentrations in tropical soils and affect yield in crops. Mineral fertilizers are used to satisfy the need for these nutrients. Mineral fertilizers cause an increase in production costs (Novais et al. 2007). Generally, the research results indicated that different maize hybrids

have a diverse yield compared with nitrogen fertilizer levels, and the Armagnac hybrid can be the maximum grain yield (Széles et al. 2019; Pepó and Karancsi 2017). Superior hybrid recognition in the breeding plan is always difficult due to treatment changes in the target areas and the interaction of these changes with the genotypes studied. A genotype usually responds uniquely in different treatments in terms of yield, so that its rank changes from one treatment to another (Santos, 2017).

In evaluation hybrids, there are two main problems; the first is the interaction with GE, and the second is the number of essential traits (Yan and Frégeau-Reid, 2018). In this research, the topic is identifying hybrids that are unaffected by interaction with GE and are stable. To achieve this goal, GE interplay and AMMI analysis are expanded to specify the treatment of hybrids under various environmental situations. The researcher has long experience in using the genotype  $\times$  trait (GT) biplot. This method is used to

### \*Corresponding author:

Seyed Mohammad Nasir Mousavi, The University of Debrecen Centre for Agricultural Sciences, Faculty of Agricultural Sciences, Department of Land Use and Rural Development, Debrecen, Hungary. **E-mail:** nasir@agr.unideb.hu

**Received:** 2 July 2020; **Accepted:** 12 September 2020

know hybrids matching to the combination of common advantages over the trait performance and trait appearances. (Kilic, 2014; Mousavi et al. 2019b; Illés et al. 2020).

AMMI analysis were more effective than other stability methods (Crossa et al. (1990). The researchers carried out a basic study on stability analysis using a GGE biplot and AMMI analysis for different crops, as did Banik et al. (2010), with PCA analysis and a combination of ANOVA involved in the AMMI analysis, showing that the original genotype variability consists of traits or environment separated by PCA. Description of the response at the AMMI analysis is accomplished with a link with the first genotype and some of the main interaction components. Analysis of AMMI is one of the multivariate methods used in sustainability analysis that predicts the compatibility and stability of the genotype. AMMI decomposition is an efficient way to study the stability of genotypes in environments because calculates a maximum part of the sum squares GE and break up effects on the main and interplay (Ebdon et al. 2002; Mahmodi et al. 2011; Gauch, 1992).

The GGE biplot helps breeders by creating a graphical representation of the interaction of genotypes in the treatment to enable them to easily evaluate the genotypes and the combination of the yield of hybrids in different fertilizer levels, as well as use these methods to know targets and examine the relationship between teams. It makes breeding programs easy (Yan and Fréreau-Reid, 2008). There was high variability in grain yield wheat hybrids in maximum nitrogen fertilizer for more than one year. It was not significant with the grain yield of wheat at nitrogen fertilizer levels of 29% and 23% (Stillwater and Lahoma) from 2001 to 2014 (Omara et al. 2020). It is important that random change in the plant environment and its effect on stimulating the result with used nitrogen fertilizer. Typically, the long-term research results indicated that the environment is full of chance. The environment is random from one year to the next, so pre-plant nitrogen fertilizer usage can be delayed (Chukwuka, 2015; Jaliya, 2008; Iqbal et al, 2013). This research aims to evaluate and research the NPK fertilizer level effect about six treatments on two hybrids: FAO340 and FAO 410, using AMMI analysis and GGE biplot in two years in Hungary.

## MATERIALS AND METHOD

### Plant material

The research made of hybrids of maize FAO 340 and FAO 410 in the agricultural research station of Debrecen University, planted according to the RCBD by six treatments with four replications (Table 1), with rain-fed and irrigated conditions for two years (2018-2019). Planting was done mechanically in April. The attributes involve green seeker

**Table 1: Treatments applied in the long-term experiment maize**

Treatment	(control)	(t0)	(T1)	(T2)	(T3)	(T4)	(T5)
Nitrogen	0	30	60	90	120	150	
Phosphorus	0	23	46	69	92	115	
Potassium	0	27	54	81	108	138	

\*Units of treatments kilograms per hectare

(GR), chlorophyll meter (SP), the height of Plant (PH) the diameter of the stem (SD), outer ear diameter (OD), nodes amount (NN), the ear mass (WE), the cob mass (WC), leaves amount (LN), grains in each row amount (NSR), grains in each column amount (NSC), size of the ear (LE), all grains in each ear mass (WSE), grain in each ear amount (NSE), the fresh plants mass (WFP), one thousand grain mass (1S), and seeds yield (GR).

### Filed experiment

The experimental farm (15 km from Debrecen, Eastern Hungary) is located at Debrecen University. An experiment carried out at the Centre for Agricultural Sciences, Institute of Crop Sciences, at Látókép. Soil profile and participation measured in two years manual for a long time. The experimental field soil has a good structure and medium-hard loam.

24th April 2018 and 2019 were the sowing days in the long-term experiment. Planting carried out without irrigation and under rain-fed conditions. The daily amount of rainfall specified by local measurements. During the growing season, there were favorable conditions - including precipitation and temperature - for growing maize.

### Statistical analysis

In addition to univariate statistical methods (analysis of variance and regression analysis), multivariate statistical methods were used to analyze genotype and trait interactions. The AMMI model consists of two simpler initial models. In this model, the first model uses the additive effects of the genotype and the calculated variance (ANOVA), the remainder of this model, called the interaction, is then decomposed using PCA. The AMMI model include:

$$X_{ger} = \mu + \alpha_g + \beta_e + \sum \lambda_n \gamma_{gn} \delta_{en} + \rho_{ge} + \varepsilon_{ger}$$

In the GGE biplot graphical method, unlike other conventional methods, choices are made based on the figure report by data. It should be noted that the estimates are based on graphic images, not on outputs generated in tables, etc. GGE biplot is included:

$$Y_{ij} - \bar{Y}_j = \lambda_1 \xi_{i1} \eta_{j1} + \lambda_2 \xi_{i2} \eta_{j2} + \varepsilon_{ij}$$

A GGE biplot helps to understand the relationships between genotype and trait by principal component analysis.

## RESULTS

Compound variance analysis indicated the effect of different fertilizer treatments significant at the one percent level, on the height of the plant, leaves amount, the diameter of the stem, ear outer diameter, nodes amount, the ear mass, the cob mass, grains in each column amount, all grains in each ear mass, one thousand grain mass, the fresh plants mas, and seeds yield. This means that traits varied significantly with different fertilizer treatments. results indicated that the effects of the hybrid significant at the one percent level on leaf number, ear weight, cob weight, fresh plant weight, and one thousand grain weight, and significant at the five percent level on grain weight per ear and outer ear diameter. The interaction effects of different fertilizer treatments on genotype on year showed that there were significant effects at the one percent level on cob weight and one thousand seed mass. The grain in each ear amount and ear weight was also significant at the five percent level. This indicates that genotypes varied with the different treatments of fertilizer in different years. (Table 2).

### Investigation of interaction effects on traits in the FAO340 hybrid by AMMI analysis

The interaction of genotypes in traits by the AMMI model in the FAO340 hybrid shows that the effect of the first principal component was significant at one percent. The first principal component showed 58.26%, and the second principal component 17.99%, of the total squares interaction (Table 3). In this study, an AMMI bypass was used to estimate the interaction effect of treatment on traits. In the AMMI biplot, grain yield, leaf number, and one thousand grain weight had the highest interaction between different fertilizer treatments and had the maximum effect on yield in the FAO340 hybrid. So, these traits have desirable stability with different fertilizer treatments on the FAO340 hybrid (Figure 1). It is important to use genotype-to-traits (GT) interactions by biplot to compare varieties based on different traits and identify varieties in many desirable attributes. An original candidate use in the breeding program. AMMI sustainability analysis for 22 durum wheat genotypes showed that 92.5% of the data diversity was explained by the AMMI analysis, which did 4.5 points that of linear analysis of regression. (Farshadfar et al 2006).

### Investigation of Interaction Effects on Traits in FAO410 Hybrid by AMMI analysis

The result indicated that the effect of the maximum principal component (IPCA1) was significant at one percent and the IPCA2 at five percent in the FAO410 hybrid. The first principal component was estimated to be 54% and the second accounted for 21% of the square's total

Table 2: Variance analysis of fao340 and fao410

Source	DF	Height of plant	Leaves amount	The diameter of the stem	Outer ear diameter	Nodes amount	The ear mass	The cob mass	Grains in row amount	Grains in column amount	Size of the ear	All grains in ear mass	Grain in each ear amount	The fresh plants mass	One thousand grain mass	Seeds yield
Rep	3	2.92*	3.06*	1.11	2.82	4.08*	3.84*	1.62	0.23	3.31*	0.42	2.54	2.6	5.41**	1.52	0.15
NPK	5	5.74**	10.66**	14.74**	18.67**	6.31**	50.58**	17.81**	0.21	10.25**	1.66	47.87**	8.06**	33.09**	19.19**	110.07**
NPK*Year	6	4.05**	3.46*	33.35**	12.08**	5.38**	5.63**	8.26**	1.82	1.82	6.47**	7.15**	1.47	400.53**	21.01**	2.93*
Rep*NPK*Year	33	1.44	1.84*	2.31**	2.02*	1.6	1.57	1.35	1.35	2.2*	0.93	1.58	2.23	1.51	1.18	1.11
Genotype	1	0.15	0	30.1**	9.03*	0.03	11.76**	23.43**	3.71	1.25	1.09	5.68*	0.34	2380.98**	39.36**	0.33
Genotype*Year	1	7.1*	4.91*	1.33	22.3**	4.83*	7.58**	18.22**	0.62	8.74**	0.31	4.73*	5.23*	2311.2**	15.5**	19.11**
NPK*Genotype	5	1.08	0.96	2.18	0.45	0.6	2.15	1.9	1.16	2.16	1.03	2.43	2.63*	1.21	2.02	0.41
NPK*Genotype*year	5	0.75	0.91	0.26	1.44	0.35	3.29*	7.65**	0.58	3.23*	2.39	2.24	1.15	0.91	4.49**	2.08
Error	36	0.0785	0.01103	0.03071	0.00509	0.0130	0.07368	0.07748	0.02	0.07819	0.0891	0.08736	0.1345	0.10435	0.03965	0.04126
Total	95	0.353	0.05945	0.3694	0.04492	0.0633	0.8849	0.67473	0.08	0.4726	0.3310	0.99932	0.7136	21.3725	0.42846	0.7712

\*\*\*, significant on one and five percent

interaction effect of fertilizer treatments on traits (Table 4). In the AMMI biplot, it was observed that grain yield, plant fresh weight, and plant height had more interaction with different fertilizer treatments in the FAO410 hybrid traits. These traits also show favorable stability in the FAO410 hybrid over two years (Figure 2). Among the multivariate methods, the AMMI method applied in recent years to study the interaction of genotypes in the traits (Kaplan, 2017; Yan, 2007; Villegas et al, 2016).

### Determination best fertilizer treatments on the FOA340 and FAO410 Hybrids by the GGE analysis

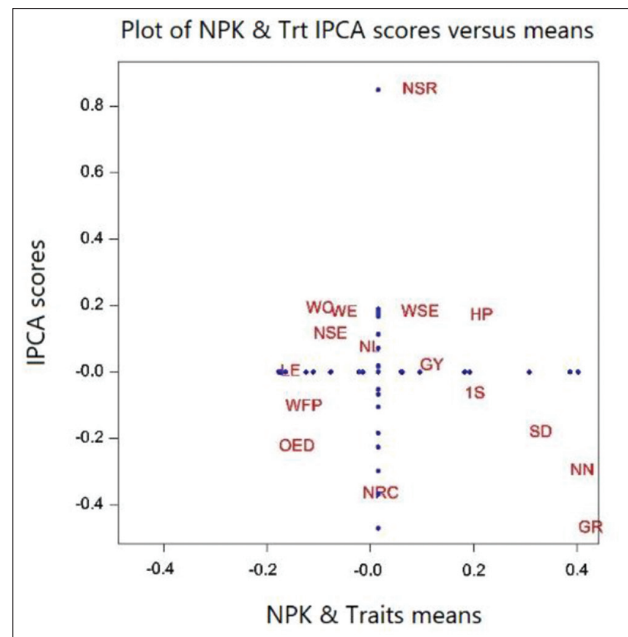
In the GGE biplot of the grouping of different fertilizer treatments, the fourth fertilizer treatment had the highest effect and best yield on the FAO340 hybrid. After the fourth fertilizer treatment, the fifth, second, third, first, and control treatments had the best effects and yields on this hybrid. Also, treatment 4 had desirable stability for FAO340. The ideal treatment is the one with the maximum average performance and stability (Figure 3). The rate of fertilizer treatments showed that the fourth treatment had the maximum effect and yield on the FAO410 hybrid. Then the fifth, second, third, first, and control treatment had the maximum effects and yields for this hybrid. Also, the fourth fertilizer treatment had desirable stability and maximum yield for the FAO340 hybrid (Figure 4). Due to the simplicity of graphic interpretation, the results obtained from this model are widely used today in the analysis of the interaction effect of genotype traits in

**Table 3: AMMI model variance analysis on FAO340 hybrid**

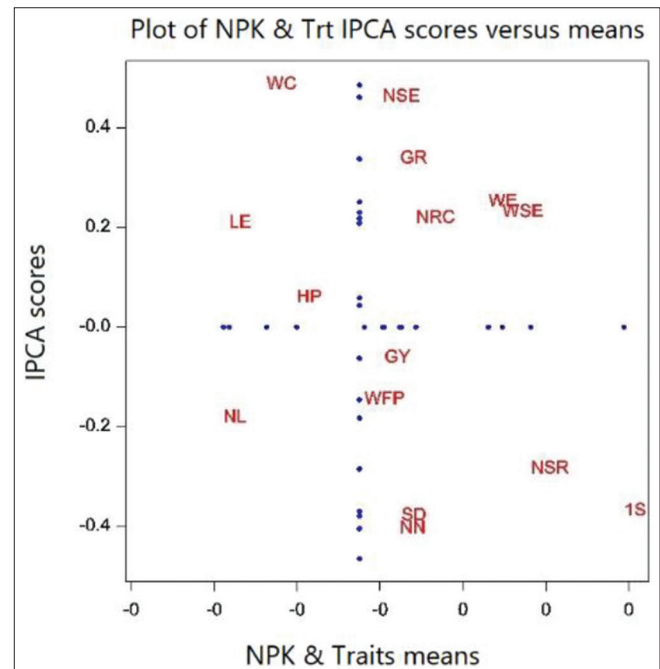
S.O.V	DF	SS	SS%	F
Total	815	782.0		
Treatments	101	270.1		4.19**
NPK	5	181.2		56.84**
Traits	16	0.0		0.00
Block	51	89.3		2.75**
Interactions	80	88.9		1.74**
IPCA <sub>1</sub>	20	51.8	58.26	4.06**
IPCA <sub>2</sub>	18	16.0	17.99	1.40
Residuals	42	21.1	23.73	0.79
Error	663	422.6		

**Table 4: AMMI model variance analysis on FAO410 hybrid**

S.O.V	DF	SS	SS%	F
Total	815	782.0		
Treatments	101	331.5		5.18**
NPK	5	236.1		74.60**
Traits	16	0.0		0.00
Block	51	30.8		0.95
Interactions	80	95.4		1.88**
IPCA <sub>1</sub>	20	51.7	0.54	4.09**
IPCA <sub>2</sub>	18	19.8	0.21	1.74*
Residuals	42	23.8	0.25	0.89
Error	663	419.7		



**Fig 1.** Biplot average traits of hybrid FAO340 on different levels of fertilizer at their principal component values (AMMI). green seeker (GR), the height of Plant (HP)the diameter of the stem (SD), outer ear diameter (OED), nodes amount (NN), the ear mass (WE), the cob mass (WC), leaves amount (LN), grains in each row amount (NSR), grains in each column amount (NSC), size of the ear (LE), all grains in each ear mass (WSE), grain in each ear amount(NSE), the fresh plants mass (WFP), one thousand grain mass(1S), and seeds yield (GR).

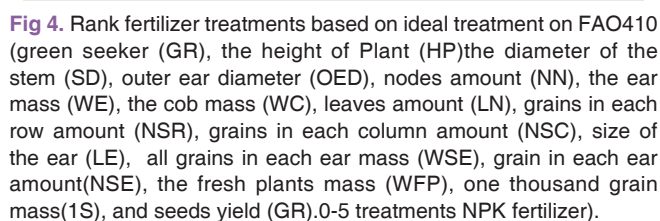
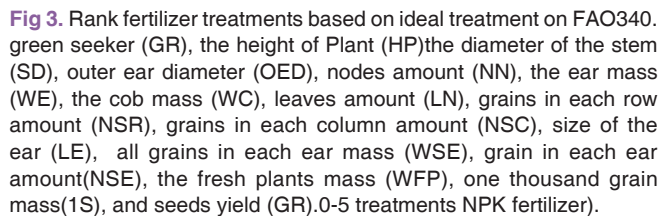


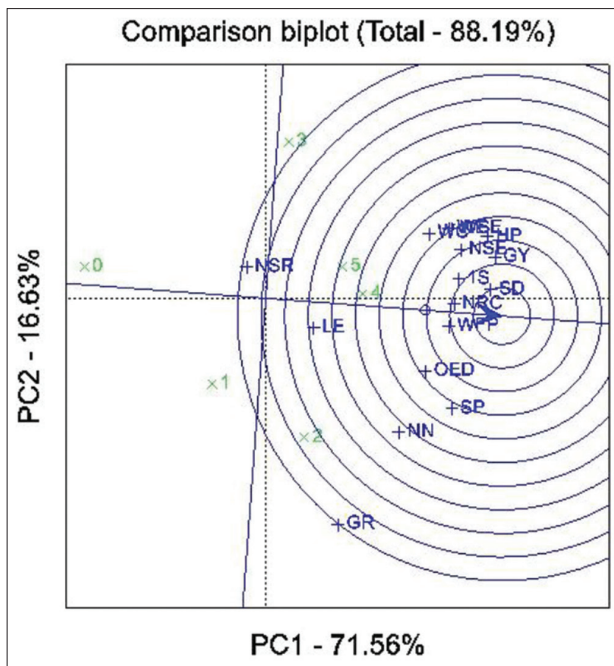
**Fig 2.** Biplot average traits of hybrid FAO410 on different levels of fertilizer at their principal component values (AMMI). green seeker (GR), the height of Plant (HP)the diameter of the stem (SD), outer ear diameter (OED), nodes amount (NN), the ear mass (WE), the cob mass (WC), leaves amount (LN), grains in each row amount (NSR), grains in each column amount (NSC), size of the ear (LE), all grains in each ear mass (WSE), grain in each ear amount(NSE), the fresh plants mass (WFP), one thousand grain mass(1S), and seeds yield (GR).



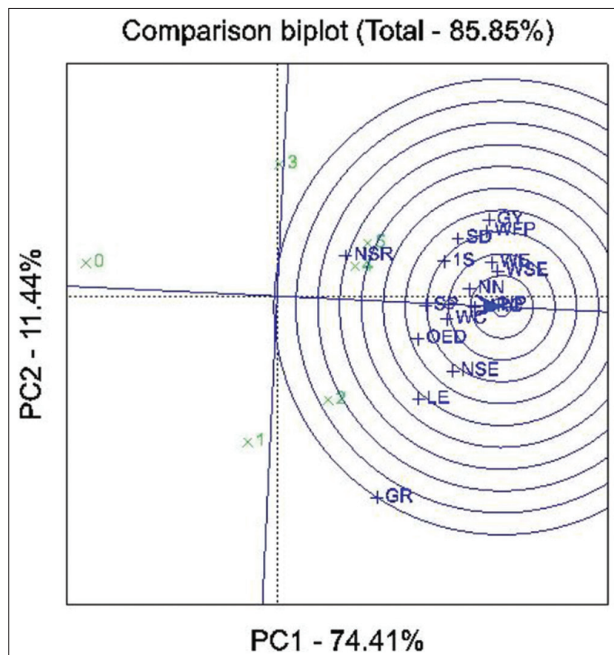
The grouping of traits using the GGE biplot studied in this research showed that stem diameter, seeds per column amount, the fresh plant mass, and one thousand grains weight became the most effect on the FAO340 hybrid yield and had optimum stability over two years of growing seasons. The traits of the nitrogen rate and the seeds per row amount had the minimum effect and had less stability than other traits (Figure 5). Also, for the fourth and fifth treatments, the length of ear trait had the highest effect and maximum stability for these treatments in the FAO410 hybrid. the seeds per ear mass, seeds per column number, ear weight, and a number of nodes had the highest effects and yields for the FAO410 hybrid in all treatments. The stability observed in this study was also the most favorable. The number of seeds per row trait in the NPK4 and NPK5 treatments became the maximum effect and stability of these treatments (Figure 6).

The study's purpose was to record the best fertilizer treatment on FOA340 and FAO410 Hybrids by stability analysis in Debrecen, Hungary. The results indicated that the NPK4 has desirable stability and the best yield on two hybrids. Also, the results showed that the traits of the number of nodes, the diameter of the stem, and seed per ear mass had the highest effect at stability and performance on fertilizer treatment and hybrids. The next step is to record information about stability needs to continue this study for the third year and to use other statistical analyses of stability. Hejazi et al. (2013) noted that significant genotype traits included length, ear weight, seeds per row and column amount, cob mass, and grain per ear amount. The research on the yield of two hybrids of maize showed the effect of fertilizer treatments and the interaction of genotypes with fertilizer treatment significant at the one percent level. So, fertilizer treatments and genotypes also have variety (Mousavi et al. 2020). Bakhtiari et al. (2010) compared the genetic variation of rapeseed cultivars and the effect of genotypes and traits and indicated significant differences between canola hybrids in all attributes. Also, genotype-by-yield interaction showed that genotype 3 was the best, and genotype 10 the least favorable cultivar in terms of oil percentage. Most researchers studied the stability of other crops such as wheat, barley, canola, and





**Fig 5.** Ranking the desired traits based on the ideal trait on FAO340 (green seeker (GR), the height of Plant (HP) the diameter of the stem (SD), outer ear diameter (OED), nodes amount (NN), the ear mass (WE), the cob mass (WC), leaves amount (LN), grains in each row amount (NSR), grains in each column amount (NSC), size of the ear (LE), all grains in each ear mass (WSE), grain in each ear amount (NSE), the fresh plants mass (WFP), one thousand grain mass (1S), and seeds yield (GR). 0-5 treatments NPK fertilizer.



**Fig 6.** Ranking the desired traits based on the ideal trait on FAO410 (green seeker (GR), the height of Plant (HP) the diameter of the stem (SD), outer ear diameter (OED), nodes amount (NN), the ear mass (WE), the cob mass (WC), leaves amount (LN), grains in each row amount (NSR), grains in each column amount (NSC), size of the ear (LE), all grains in each ear mass (WSE), grain in each ear amount (NSE), the fresh plants mass (WFP), one thousand grain mass (1S), and seeds yield (GR). 0-5 treatments NPK fertilizer.

sunflower, etc. The level of fertilizer showed a significant relationship between one thousand grain yields and produced more maize than on the control plot. Using fertilizer treatments can increase maize yield components such as length of the ear, seeds per ear amount, and ear mass (Low et al. 2009). The research of Mousavi et al (2018) showed that traits related to grain yield on FAO 490, 380, 340 hybrids involved diameter of the stalk, seed per cob rate, and cob weight, which had desirable effects on stability using the GGE analysis in Hungary. These traits had greater effects on the yield of three hybrids in this research (Mousavi et al. 2019a). The model has been reported in analyzing the interaction of genotypes in traits to evaluate genotypes in multiple treatment experiments in wheat (Akcura, 2009), soybean (Yan et al. 2002), and corn (Dehghani et al. 2009). The GT figures display biplot allows analysis of the model reached to know the desired hybrids that average the maximum response for many attributes. The traits vector provides the analysis of the relationships among traits. (Yan & Rajcan, 2002).

## CONCLUSION

Due to the role of chemical fertilizers in providing fast and sufficient high consumption elements, NPK can produce an increase in biological yield. Increasing NPK consumption can lead to better plant physiological conditions due to nutrient uptake, as well as more favorable environmental and food conditions than with only adequate access. Yield is a quantitative trait, and genetic improvement needs more time through direct selection. The correlation between traits is very important in breeder programs. Because it is easy to measure it helps plant-breeding specialists in the indirect selection for important crop traits through other traits.

## ACKNOWLEDGMENT

The research was financed by the Higher Education Institutional Excellence Programme (NKFIH-1150-6/2019) of the Ministry of Innovation and Technology in Hungary, within the framework of the 4th thematic programme of the University of Debrecen.

## CONFLICT OF INTEREST STATEMENT

None.

## REFERENCES

Bakhtiari, G., K. Mostafavi and A. Mohammadi. 2010. Study of relationship between grain yield and some agronomic traits in

- rapeseed under drought stress conditions. J. Crop Prod. Res. 2: 201-214.
- Banik, B. R., A. B. M. Khaldun, A. A. Mondal, A. Islam and M. M. Rohman. 2010. Assessment of genotype-by-environment interaction using additive main effects and multiplicative interaction model (AMMI) in maize (*Zea mays* L.) hybrids. Acad. J. Plant Sci. 3: 134-139.
- Barau, B., A. M. Aliyu, M. A. Ojo and U. Garba. 2019. Effects of catfish effluent, NPK and poultry manure on growth and yield of maize in Northern Sudan savanna ecological zone of Nigeria. Int. J. Innov. Biosci. Res. 7: 10-18.
- Chukwuka, K., S. Ajala, P. C. Nwosu and O. E. Omotayo. 2015. Effects of NPK single fertilizers on relative growth performances of two cycles of maize (*Zea mays* L.) grown in a degraded soil of Southwest Nigeria. J. Agron. 14: 203-211.
- Crossa, J., P. N. Fox, W. H. Pfeiffer, S. Rajaram and H. G. Gauch. 1991. AMMI adjustment for statistical analysis of an international wheat yield trial. Theor. Appl. Genet. 81: 27-37.
- Dehghani, H., N. Sabaghnia and M. Moghaddam. 2009. Interpretation of genotype-by-environment interaction for late maize hybrids' grain yield using a biplot method. Turk. J. Agric. Forest. 33: 139-148.
- Ebdon, J. S. and H. G. Jr. Gauch. 2002. Additive main effect and multiplicative interaction analysis of national turfgrass performance trials: II. Cultivar recommendations. Crop Sci. 42: 497-506.
- Farshadfar, E. and J. Sutka. 2006. Biplot analysis of genotype-environment interaction in durum wheat using the AMMI model. Acta Agron Hung. 54: 459-467.
- Gauch, H. G. Jr. 1992. Statistical Analysis of Regional Yield Trials: AMMI Analysis of Factorial Designs. Elsevier Science Publishers, Amsterdam, Netherlands, p. 278.
- Hejazi, P., S. M. N. Mousavi, K. Mostafavi, M. S. Ghomshei, S. Hejazi and S. M. N. Mousavi. 2013. Study on hybrids maize response for drought tolerance index. Adv. Environ. Biol. 7: 333-338.
- Illés, Á., S. N. Mousavi, C. Bojtor and J. Nagy. 2020. The plant nutrition impact on the quality and quantity parameters of maize hybrids grain yield based on different statistical methods. Cereal Res. Commun. 48: 565-573.
- Iqbal, S., H. Z. Khan, N. Akbar, M. S. Zamir and H. M. Javeed. 2013. Nitrogen management studies in maize (*Zea mays* L.) hybrids. Cercet. Agron. Mol. 46: 39-48.
- Jaliya, M. M., A. M. Falaki, M. Mahmud and Y. A. Sani. 2008. Effect of sowing date and NPK fertilizer rate on yield and yield components of quality protein maize (*Zea mays* L.). ARPN J. Agric. Biol. Sci. 3: 23-29.
- Kilic, H. 2014. Additive main effects and multiplicative interactions (AMMI) analysis of grain yield in barley genotypes across environments. Tarim Bilimleri Derg. 20: 337-344.
- Kaplan, M., K. Kokten and M. Akcura. 2017. Assessment of genotype  $\times$  trait  $\times$  environment interactions of silage maize genotypes through GGE Biplot. Chilean J. Agric. Res. 77: 212-217.
- Mahmodi, N., A. Yaghotipoor and E. Farshadfar. 2011. AMMI stability value and simultaneous estimation of yield and yield stability in bread wheat (*Triticum aestivum* L.). Aust. J. Crop Sci. 5: 1837.
- Mousavi, S. M. N., K. B. Bodnár and J. Nagy. 2019a. Studying the effects of traits in the genotype of three maize hybrids in Hungary. Acta Agrar. Debrecen. 1: 97-101.
- Mousavi, S. M. N., K. Kith and J. Nagy. 2019b. Effect of interaction between traits of different genotype maize in six fertilizer level by GGE biplot analysis in Hungary. Prog. Agric. Eng. Sci. 15: 23-35.
- Mousavi, S. M. N., K. B. Bodnar and J. Nagy. 2018. Evaluation Yield and Components Yield on Three Hybrids Maize in Hungary. The Eurasia Proceedings of Science Technology Engineering and Mathematics. Vol. 3. pp. 51-55.
- Mousavi, S. M. N. and J. Nagy. 2020. Evaluation of plant characteristics related to grain yield of FAO410 and FAO340 hybrids using regression models. Cereal Res. Commun. 2020: 1-9.
- Nagy, J. 2006. Maize Production. Akadémiai Kiadó, Budapest, Hungary.
- Novais, R. F., V. V. H. Alvarez, N. F. Barros, R. L. F. Fontes, R. B. Cantarutti and J. C. L. Neves. 2007. Fertilidade do Solo. Sociedade Brasileira de Ciência do Solo, Viçosa, MG, p. 135.
- Omara, P., L. Aula, J. S. Dhillon, F. Oyebi, E. M. Eickhoff, E. Nambi and W. Raun. 2020. Variability in Winter Wheat (*Triticum aestivum* L.) grain yield response to nitrogen fertilization in long-term experiments. Commun. Soil Sci. Plant Anal. 51: 403-412.
- Pepó, P. and G. L. Karancsi. 2017. Effect of fertilization on the NPK uptake of different maize (*Zea mays* L.) genotypes. Cereal Res. Commun. 45: 699-710.
- Santos, A. D., A. T. D. Júnior, R. D. N. Kurosawa, I. F. S. Gerhardt and R. F. Neto. 2017. GGE Biplot projection in discriminating the efficiency of popcorn lines to use nitrogen. Ciên. Agrotecnol. 41: 22-31.
- Széles, A., J. Nagy, T. Rátonyi and E. Harsányi. 2019. Effect of differential fertilisation treatments on maize hybrid quality and performance under environmental stress condition in Hungary. Maydica. 64: 14.
- Villegas-Hoyos, V., E. M. Wright and J. D. Kelly. 2016. GGE biplot analysis of yield associations with root traits in a Mesoamerican bean diversity panel. Crop Sci. 56: 1081-1094.
- Yan, W. and I. Rajcan. 2002. Biplot analysis of test sites and trait relations of soybean in Ontario. Crop Sci. 42: 11-20.
- Yan, W. and J. Frégeau-Reid. 2018. Genotype by yield\* trait (GYT) biplot: A novel approach for genotype selection based on multiple traits. Sci. Rep. 8: 1-10.
- Yan, W., S. J. Molnar, J. Fregeau-Reid, A. McElroy and N. A. Tinker. 2007. Associations among oat traits and their responses to the environment. J. Crop Improv. 20: 1-29.
- Yan, W. and J. Frégeau-Reid. 2008. Breeding line selection based on multiple traits. Crop Sci. 48: 417-423.